### **Nacelles**

ISSN: 2552-6987

11 | 2021

Naissance et affirmation du groupe Airbus (années 1960-années 1980)

### How Much Does Airbus's Rise Over 1974-1989 Owe to "Political Sales"? A Pledge For a Statistical Approach

Combien l'essor d'Airbus de 1974 à 1989 doit-il aux « ventes politiques » ? Un plaidoyer pour une approche statistique

### **Tobias A. Jopp and Mark Spoerer**

http://interfas.univ-tlse2.fr/nacelles/1492

#### Electronic reference

Tobias A. Jopp and Mark Spoerer, « How Much Does Airbus's Rise Over 1974-1989 Owe to "Political Sales"? A Pledge For a Statistical Approach », *Nacelles* [Online], 11 | 2021, Online since 10 décembre 2021, connection on 12 mai 2023. URL: http://interfas.univ-tlse2.fr/nacelles/1492

### How Much Does Airbus's Rise Over 1974-1989 Owe to "Political Sales"? A Pledge For a Statistical Approach

Combien l'essor d'Airbus de 1974 à 1989 doit-il aux « ventes politiques » ? Un plaidoyer pour une approche statistique

### **Tobias A. Jopp and Mark Spoerer**

### **OUTLINE**

- 1. Introduction
- 2. How to imagine a "political sale"
- 3. Data
- 4. Descriptive evidence
- 5. Concluding remarks
- 6. Appendix

### **TEXT**

### 1. Introduction

Historically, commercial aircraft production is the paragon of an in-1 dustry that has been characterized by the intimate linkage of economics and politics and of private and public interests ever since its birth between the world wars. 1 Like, for example, the synthetic rubber, semiconductor or computer industries, the post-1945 commercial aircraft industry arose from the military application and, thus, government-backed development of the relevant key technologies.<sup>2</sup> Knowledge spillovers from military production and government subsidies helped producers overcome high investment thresholds, and governments' demand guarantees reduced uncertainty about investments' amortization in the future. 3 This link was strongest in the United States, where the Buy American Act of 1933 required the US government to prefer US made products in its purchases, enabling the leading American military aircraft producers Boeing, (McDonnell) Douglas, and Lockheed to finally establish dominance over the market for (large) commercial jet aircraft by the early 1970s, too (Fig. 1). 4

100% Boeing (McDonnell) Douglas 90% Lockheed Remaining producers 80% 70% 60% 50% 40% 30% 20% 10% 0% 

Fig. 1. Manufacturers' market shares in the market for commercial jet aircraft, 1958-1973

Market share is manufacturers' deliveries divided by total deliveries. Wide-body jets included since 1969.

(R. Baldwin, P. Krugman, "Industrial Policy and International Competition in Wide-bodied Jet Aircraft", in R. E. Baldwin (ed.), *Trade Policy Issues and Empirical Analysis* (Chicago: Chicago University Press, 1988), 45-78, here 48-49)

But besides leveraging a national aircraft industry whenever possible, governments all over the world also showed their strong stake in the upstream activity by regulating the airline industry in almost every aspect. Until the 1980s, for example, almost every national flag carrier outside North America was still firmly in the hands of the state; and almost all airlines' scheduled international flights were managed by a tolerated cartel, the International Air Transport Association (IATA). In the single-biggest market, the United States, regional monopolies regulated domestic air traffic business until the deregulation of the industry under the Carter-Administration in the late 1970s.

Fig. 2. The market for wide-body jets, 1969-1989

(Authors' dataset, see below)

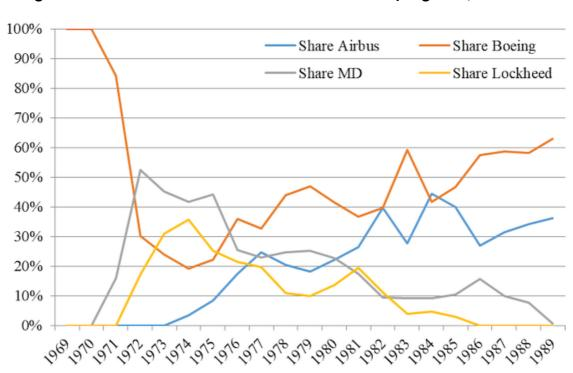


Fig. 3. Manufacturers' market shares in the wide-body segment, 1969-1989

Based on deliveries per manufacturer.

<sup>&</sup>quot;Total" is the sum of all deliveries of Airbus A300/A310, Boeing B747/B767, Lockheed L-1011, and McDonnell Douglas DC-10 jets.

(Authors' dataset, see below)

- Seen against this background, the Airbus Consortium founded in 1970 3 certainly is a child of its time as it was carried by aerospace companies that were owned by the governments of France, Germany, Spain (since 1971), and Great Britain (since 1979). As one of the two leading members, France had wanted to put a stop to the increasing dominance of US aircraft manufacturers with her Caravelle, Concorde, Mercure, and now Airbus projects; and, as a junior partner, Germany had seen its opportunity to revive its long-standing aircraft industry and return to the market for civil aircraft. Initially, US manufacturers were giving the Airbus project just as little a chance to survive as they had given the Concorde and the Mercure. 8 However, Airbus's first major sales successes with its wide-body introduced in 1974, the A300, emerged at the end of the 1970s. A decade later, and after two oil price crises, Airbus had grown into a serious competitor for Boeing, holding a market share of roughly 38 per cent, while McDonnell Douglas had shrunken to a marginal player and Lockheed had exited the market for good (see figures 2 and 3).
- Accusations of unsound practices were raised more outspokenly at 4 the latest when Airbus could win Eastern Airlines as a customer in late 1977; 9 Eastern Airlines received its first A300 on a leasing basis ("fly before you buy") and would become the A300's top first-hand customer of the 1970s and 1980s, with 32 deliveries overall. 10 For one, the Americans, and especially market leader Boeing, pointed to the large loans on favourable conditions and other, more direct subsidies that the Airbus consortium received from its member states' governments; had Airbus not been subsidized from the start, it would not just have stayed a small player, but a reasonable management would not even have taken the decision to enter the market at all. 11 Beyond that, Europeans were accused of exerting direct political influence on the sale of their new aircraft, too, and they reacted with counterreproaches referring to the cross-subsidization of US civil aircraft production by military orders. Recall that the B747 partially emerged from a lost bidding on a military heavy transport aircraft; it was Lockheed that won the bid with its C-5 Galaxy. 12 Years of litigation within the framework of the GATT and the World Trade Organization (WTO) followed suit. 13

The factors having enabled Airbus's rise have been intensely debated not only among practitioners and politicians, but also in the academic literature. Basically, there are two strands of argumentation. On the one hand, it is emphasized that the A300 and the A310 were technologically superior to American aircraft and designed to fill a market niche not yet served, namely, the niche of a relatively more fuelefficient twin-engine, short- to medium- range wide-body. Irrespective of the issue of government support, airlines bought Airbus aircraft primarily for reasons of economic efficiency. Principally related to this argument is the view that Airbus's long-term rise not only owes to constant technological but also organizational innovation. 15



Fig. 4. Airbus A300 and A310

Pan Am's order of 30 Airbus A300 and A310 aircraft were part of Airbus' final breakthrough on the US market in the early 1980s (561 and 255 delivered between 1974 and 2007)

(Pan American World Airways)

Other authors stress that it is indeed necessary to focus on the issue of government support to understand Airbus's success. It should be made a clear distinction between the "market" and the "nonmarket"

environment within which commercial aircraft production has been taking place. Airbus' success owes at least as much to nonmarket strategies, or factors, as it does to market-related ones. <sup>16</sup> Following Sandholtz and Love (2001), nonmarket strategies:

[...] include subcontracting and, [...], coproduction offers; investment in local training or maintenance facilities; strategic manipulation of forecasts; diplomatic pressure applied by institutions such as the European Commission (EC), European leaders and trade representatives; and lobbying and even bribery of airline officials. <sup>17</sup>

### With a direct reference to Airbus, Sandholtz and Love conclude that:

[s]ince Airbus competes in a highly visible, important trade sector and is a consortium composed of nationally owned aerospace companies, it should be no surprise that diplomatic pressure, often at the highest levels, is utilized to improve Airbus' fortunes. For example, the French government has often linked inducements such as landing rights, technical assistance, and special trade agreements to the purchase of Airbus transports. Indeed, even in the early years of Airbus, Boeing executives and U.S. government officials repeatedly complained about Airbus's "government-to-government-type selling effort". <sup>18</sup>

- 8 However, it has not yet been examined in breadth that is, taking *all* sales deals into account to what extent political pressure as described more theoretically in the former quote and more practically in the latter has been used to market Airbus aircraft and how many jets have factually been sold or, respectively, purchased as a *direct* result. Interestingly, these questions have not been raised regarding American manufacturers, even though there is no reason to think at least, not that we can see that making decent use of nonmarket strategies has been the sole domain of Airbus. <sup>19</sup>
- The mutual accusations of political influence on sales are the subject of an economic-historical project that we have started on the first twenty years of the market for wide-body jets. With this article, we want to lay the project's foundation that is, elaborate on the project's idea, on our database, and on some preliminary descriptive evidence which further inquiries can link up with. We are interested in the extent to which the accusations were justified and, if so, to

which manufacturers and periods this applies. Principally, this agenda requires examining and classifying each and every sale or, respectively, order placed between 1969 and 1989 according to some notion of what a "political sale" is; and, ideally, we gathered the necessary information by drawing on material from all manufacturers', all customers', and all involved governments' archives to this end. However, the prospective effort would be tremendous, and given the high incidence of proven and suspected corruption in the aircraft business, 20 we do not reckon with getting the necessary access to the documents we needed. Therefore, we rely on an indirect empirical approach based on mass data on all wide-body jet deliveries between 1969 and 1989 in the first place. <sup>21</sup> Thus, more specifically, we seek insights into how far Airbus's and Boeing's sales might have been political from a bird's eye perspective which provides us, at least, with suggestive evidence on the matter. Because Airbus started with two wide-body jets, the A300 and the A310, <sup>22</sup> our primary focus is on this market segment (also Table A.1). Our statistical mass-data setting requires measuring aspects of aircraft sales' (potential) political nature by gathering or constructing suitable variables. In Section Two, we will outline our notion of a "political sale" in a more narrow sense of the word and introduce a set of such variables thereupon. We then go on to present our datasets in Section Three - a baseline dataset on the aircraft-level, assembling information on all wide-body jets delivered between 1969 and 1989, and a dataset on the airline – or, more precisely, first-hand customer-level. In Section Four, we discuss first, preliminary evidence based on a descriptive analysis of our datasets.

# 2. How to imagine a "political sale"

Combining the two views on Airbus's rise outlined above (cf. paragraphs five to eight), we may distinguish sales deals along two lines, namely, whether or not a deal materializes because economic efficiency considerations guided the buyer's choice in the first place (buyer's motivation); and whether or not it is government involvement facilitating the closing of the deal between seller and buyer (government intervention). Fig. 5 is an attempt at establishing a simple (ex-post) classification of sales deals along these two lines.

- We define a sales deal to be "political" if, and only if, intervention of the governments standing behind seller and buyer is involved in the closing of a *specific* deal. This intervention may take two forms: On the one hand, it may take a moderate form in which a government promotes a domestic seller's success on the world market by granting case-specific direct or indirect subsidies (non-repayable grants, favourable credit terms, export finance) and/or by intermediating on the seller's behalf through its relations to the potential customer's home government. <sup>23</sup> We imagine involved governments, so to say, furnished their diplomatic channels to ease communication between both parties and may serve as (financial or legal) guarantors of the deal while economic efficiency considerations on the buyer's side prevail (Type B). <sup>24</sup>
- On the other hand, the less moderate form of government intervention is given if the seller's government exerts pressure on the buyer's government which passes the pressure right on to the buyer itself. The seller's government might use diplomatic or financial leverage merely to support its domestic business or because it has a stake of its own in the game. Alternatively (or in addition), the pressure on the buyer might (partly) lead right back to genuine interests of its own government. The involvement of political pressure is equal to the buyer's motive of ensuring economic efficiency to have factually faded into the background (Type C).

Governments Economic involved No Yes efficiency guiding principle Type A sale Type B sale Yes "classic market deal" "intermediating governments" Type D sale Type C sale No "corruption" "political pressure"

Fig. 5. Political versus non-political sales

(Authors' own depiction)

- In contrast, sales of type A and D are closed without government intervention but could nonetheless involve other nonmarket strategies, with bribery probably being the most extreme strategy of all nonmarket-non-government-reliant strategies. All four types of sales, of course, reflect ideal types. In reality, there might well be a sales deal involving intermediating-only governments, but also a nonmarket strategy modifying the buyer's motivation to buy, like bribing certain decision-makers. The grey-shaded area in Figure 5 is supposed to indicate that there might be some overlap.
- Principally, there is another, latent motive to buy, namely, taste. <sup>25</sup> In its broadest sense, taste may, for example, include the phenomenon that countries, or for that matter: firms, have deeper trade relations with geographically or culturally close partners. In the same vein, one country may feel more sympathetic with another country because there is a match in political attitudes or agendas, which makes it more likely that these two countries establish trade relations. A nice example is the travel of French President Valéry Giscard d'Estaing through the Middle East in March 1980 during which he promoted,

among others, Palestinians' right for self-determination. Middle Eastern states basically caught this to be an anti-Israeli sentiment. In the following, several Middle Eastern airlines (e.g. Kuwait Airways and Saudia) turned to Airbus and placed highly welcomed orders. <sup>26</sup> While these sales certainly were political, they were so in a very broad sense best put under the header of "(political) taste". However, our definition is narrower.

15 To measure certain aspects of the political nature of aircraft sales, we consider five variables. Firstly, we consider an airline's ownership status (fully state-owned vs. mixed public-private ownership vs. fully privately-owned). We imagine full state-ownership of potential customer airlines to have been important in arranging a political sale. Although not a necessary precondition for a sale to be political, we suppose that full state-ownership of an airline is a vital catalyst that significantly raises the likelihood of a type C sale to happen, because it helps political pressure find its way into the buyer's management and therefore facilitates decision-making process. 27 Secondly, we consider the polity of an airline's home country - that is, whether it was a more democratic or a more autocratic state. The idea behind is that, irrespective of an airline's ownership status, an autocratic government can much easier intervene into an airline's management if pressured by a stronger state. Thirdly, we consider the historical colonial ties of an airline's home country with France, Great Britain, and the United States. The economic, economic-historical, and political science literatures have assembled evidence that past colonial relations do matter long after a colony gains its independence and that a mother country may well maintain diplomatic and financial control to a degree and, thus, has leverage to pursue its interests. 28 Fourthly, we consider international trade relations of an airline's home country with the Airbus consortium member countries as well as with the US. Trade structure serves as a measure of "trading partner taste" as outlined above and bilateral trade position (net surplus or deficit) as a possible trigger for trade tensions and governments' countermeasures.<sup>29</sup> Finally, fifthly, we consider development aid flows from the Airbus consortium member countries as well as from the US to an airline's home country. Like financial flows from the former colonial master to its former colony, development aid flows provide leverage,

but may also trigger a feeling of being obligated to the aiding country.  $^{30}$ 

- The basic idea of our approach is to check whether these variables are significant determinants of airlines' decision to acquire Airbus or Boeing aircraft. For example, if it turned out that airlines from former French colonies were significantly more likely to have bought Airbus aircraft instead of American jets in the 1970s and 1980s, this would be at least suggestive, indirect evidence that colonial ties and the leverage included in them mattered. Thus, looking more closely at all sales deals involving airlines from former French colonies would be a promising road and a natural follow-up endeavour.
- 17 Prinicipally, our main hypotheses are as follows:
  - H1.1: Airbus (Boeing) sold significantly more (less) likely to stateowned airlines than to privately-owned ones;
  - H2.1: Airbus (Boeing) sold significantly more (less) likely to airlines from countries exhibiting a low level of polity (on the Polity V project's scale; see below) than to countries exhibiting a high level of polity;
  - H3.1: Airlines from former French and British (US) colonies significantly more likely bought Airbus (Boeing) aircraft;
  - H4.1: The larger the weight of the Airbus consortium member countries (the US) as trading partner(s) of a country, the more likely did an airline of that country buy Airbus (Boeing) aircraft;
  - H5.1: The larger the development aid flows from the Airbus consortium member countries (the US) to a receiving country, the more likely did an airline of that country buy Airbus (Boeing) aircraft.
- In the empirical section below, we will provide first, suggestive evidence on these hypotheses using purely descriptive methods.

### 3. Data

To pursue our statistical approach, we created two datasets. The first dataset assembles information on each wide-body aircraft delivered (not ordered!) between 1969, when the B747 as the first wide-body entered the scene, and 1989. <sup>31</sup> We recorded 2,215 <sup>32</sup> deliveries of

wide-body jets to 145 different first-hand customers, namely, 131 passenger airlines (including mixed passenger-cargo airlines), five pure cargo airlines, and nine miscellaneous customers. 33 In case of a merger, we counted the merged airlines and the newly created airline separately. <sup>34</sup> By definition, a first-hand customer is a first passenger airline, cargo airline, or miscellaneous customer to have received a newly-manufactured aircraft (as opposed to a second-hand aircraft). Importantly, 55 deliveries posed a challenge regarding the clarification of the first-hand customer because aircraft were concerned that were not taken up by the originally ordering airline, possibly for reasons of illiquidity, insolvency, or merger. While we do know the originally ordering airlines, we decided to select as first-hand customer the effective first user. For example, the A300 with the manufacturer serial number "9" was originally ordered by Air Siam, which ceased operations in 1976, and effectively delivered to Air France in July of the same year.

Table 1 shows the composition of the baseline dataset by manufacturer, aircraft type, and airline. While the Airbus, Boeing, and McDonnell Douglas models have been produced beyond 1989, the Lockheed Tristar was exclusively delivered in the 1970s and the first half of the 1980s. As is evident from Table 2, the ten most frequent first-hand wide-body customers up until 1989 account for no less than 845 deliveries, equalling a share of 38.1 per cent in total deliveries (cf. also Table A.2).

Table 1. Baseline wide-body aircraft dataset, 1969-1989

Manufacturer/.craft type	Air- Observed over	No. of de- liveries	No. of first-hand custome turer/aircraft type <sup>a</sup>	rs per manufac-
Airbus	1974-1989	484	67	
A300	1974-1989	321	47	
A310	1983-1989	163	30	
Boeing	1969-1989	1,036	91	
B747	1969-1969	755	74	
B767	1982-1989	281	35	
Lockheed I (Tristar)	L-1011 1972-1985	249	20	

McDonnell Douglas DC-10	1971-1989	446	52
Total	1969-1989	2,215	145 <sup>a</sup>

<sup>&</sup>lt;sup>a</sup> The sum total does not equal the sum over the sub-entities due to double-counts.

(Authors' dataset)

Table 2. The ten biggest first-hand customers according to deliveries received, 1969-1989

Airline	Country	A300	A310	B747	B767	DC-10	L-1011	Total
American Airlines	USA	25	_	16	45	35	_	121
Japan Airlines	Japan	-	-	65	15	22	-	102
Pan Am	USA	12	16	45	_	1	-	86
United Airlines	USA	-	-	23	19	42	12	84
Delta Airlines	USA	_	_	5	30	5	43	83
All Nippon Airways	Japan	-	-	20	39	_	21	80
Lufthansa	Germany	18	14	35	_	11	-	78
Eastern Airlines	USA	32	_	-	_	_	40	72
Trans World Airlines	USA	_	_	23	10	_	38	71
Air France	France	24	9	36	-	-	-	69

(Authors' dataset)

Table 3 illustrates the structure of our aircraft-level dataset currently consisting of 34 variables per aircraft. Columns (1) to (11) refer to the particular aircraft; columns (12) to (21) to the first-hand customer by which it was acquired; and columns (22) to (34) to customer' home country. All entries refer to the point in time when the aircraft was delivered. The majority of entries are binary coded, with the value 1 indicating that the measured characteristic can be observed in the aircraft; cf. Table A3 in the Appendix for a complete list of all 145 airlines.

Table 3. Structure of the aircraft-level dataset, 1969-1989

(1)  $(2)^c$   $(3)^c$   $(4)^c$   $(5)^c$   $(6)^c$   $(7)^c$   $(8)^c$ 

ID	Manufac- turer	MSN	Model	Ver- sion	Firs regi tion	stra-	Deliv (dd/	ery mm/yy	уу)	First	custo	omer
1	Airbus	2	A300	B1	00-	-TEF	25/1	1/1974		Tran Airw		European
 2,215	 Boeing	 24,406	 6 B747	400	 VH-	OJC	 09/1	0/1989		 Qant	tas	
<sup>22</sup> (9) <sup>c</sup>	(10) <sup>c</sup>	(11) <sup>c</sup>		(12) <sup>c</sup>		(13)		(14) <sup>c</sup>	(	(15) <sup>c</sup>	(16)°	:
Passe ger aircra	Aair-	Misco lanec aircra	ous	Count of origin	·	Custo ID	omer	Passe ger airlin	ä	Cargo air- ine	Miso lane airli	ous
1	0	0		Belgiu	ım	116		1	(	)	0	
				•••				•••				
1	0	0		Austra	alia	100		1	(	)	0	
<sup>2</sup> (17)	(18) <sup>a d</sup>	(19) <sup>a</sup>	d (20	)) <sup>a d</sup>	(21) <sup>a</sup>	d	(22)	(	23)	(2	4)	(25)
Cus- tomer found ing date <sup>a</sup>	l- owner ship			xed vner- ip	Unst own ship		Airbu Cons tium mem	sor- I	Euro- pean	ra So	ent- l/ outh ner- a	North Amer- ica
1970	0	1	0		0		0	1	[	0		0
		•••						•				
1920	1	0	0		0		0	(	)	0		0
<sup>24</sup> (26)	(27)	(28)	(29)		(30)	(31)	)	(32) <sup>b</sup>	(33) <sup>t</sup>	)		(34) <sup>b</sup>
Africa	Middle an East- ern	ern	South-E Asian	astern	East- ern Asiai	Oc	eanic	Colo- nial history with France	Colc with Brita	Great	histo t	Co- lo- ory nial his- tory with USA
0	0	0	0		0	0		0	0			0
0	0	0	0		0	1		0	1			0

#### MSN is "manufacturer serial number".

- <sup>a</sup> For all but four airlines, ownership status remained constant throughout the observation period; Air Canada, British Airways, and Japan Airlines switched from state (via mixed) to private ownership in the 1980s, and Philippine Airlines switched from private to mixed ownership in 1976 (captured by variable 21).
- <sup>b</sup> We focused on the last colonial master and ties sustaining into the recent past. For the latter fact, we do not consider a country's former colonial ties to Spain or Germany.
- (<sup>c</sup> Sources are the production lists and airline information as deposited at www.planespotters.net and www.airfleets.net.
  - <sup>d</sup> Information extracted from the airline histories as deposited in Wikipedia.)
- Based on this aircraft-level dataset, we built a cross-sectional dataset on the customer- or, as will be our shorthand from now on, airline-level to which we added further variables. This dataset's structure is shown in Table 4. Columns (1) to (26) refer to the airline and columns (27) to (48) to the airline's home country. This dataset enables us to investigate the political determinants of airlines' choice to buy, or not to buy, Airbus and Boeing aircraft. Corresponding to the aircraft-level dataset, the majority of entries are binary coded, with the value 1 indicating that the measured characteristic can be observed in the airline.

(1)	(2)	(3)	(4)	(5)	(6)	(7)	(8)	(9)
Airline	Airline ID	Country of origin	Country ID	Airline found date				Douglas
Aer Lingus	1	Ireland	33	1936	0	0	0	0
	•••		•••					
USAF	145	USA	74	1947	0	1	0	1
(10) Number of Airbus jets acquired ov 1974–89	Boe ver acq	mber of ing jets uired over 4–89	(12) Number of Lockheed acquired 1974–89	of N	(13) Number of ME ets acquired over 1974–89	(14) <sup>a</sup> No Boeing customer prior to 1974	(15) <sup>a</sup> g Boeing customer between 1969–74	(16) <sup>a</sup> Boeing customer prior to 1969
0	0		0	(	)	0	1	1
0	0		0	6	50	0	1	0
(17) Passenger airline	(18) Cargo airline	(19) Miscellane airline			(21) <sup>b</sup> Private ownership	(22) <sup>b</sup> Mixed ownership	(23) <sup>b</sup> Unstable ownership	(24) US-American airline
1	0	0	1		0	0	0	0
0	0	1	1		0	0	0	1

(25) <sup>c</sup> Membership ATLAS	in	(26) <sup>c</sup> Members KSSU	ship in	(27) Airbus memb	Consortium er		28) uropean	(29) Central/Sou America	th	(30) North America
0		0		0		1		0		0
		•••				•••				•••
0		0		0		0		0		1
(31) African		) ddle stern	(33) Southe Asian	rn	(34) South-Eastern Asian		(35) Eastern Asian	(36) Oceanic		7) <sup>d</sup> Ionial history th France
0	0		0		0		0	0	0	
•••										
0	0		0		0		0	0	0	

Table 4. Structure of the airline-level dataset, 1974-1989

(38) <sup>d</sup>	(39) <sup>d</sup>	(40) <sup>e h</sup>	(41) <sup>fi</sup>	(42) <sup>fi</sup>	(43) <sup>fi</sup>
Colonial history with Great Britain	Colonial history with USA	Polity	Import share Airbus (in %)	Import share US (in %)	Export share Airbus (in %)
1	0	10	44.2	12.1	48.1
0	0	10	10.4	-	14.6
(44) <sup>fi</sup>	(45) <sup>f i</sup>	(46) <sup>f i</sup>		(47) <sup>g j</sup>	(48) <sup>g j</sup>
Export share US (in %)	Trade surplus Airbu (in million \$)	s Trade :	surplus USA lion \$)	Aid share Airbus (in %)	Aid share USA (in %)
7.1	-91	-596		0.0	0.0
_	3,056	_		0.0	-

<sup>&</sup>quot;Airline" is shorthand for all types of first-hand customer.

<sup>&</sup>lt;sup>a</sup> Variables 14 to 16 capture whether an airline has already middle- and long-term relationships with Boeing as of 1974 ("narrow-body relations" included).

<sup>&</sup>lt;sup>b</sup> Cf. Table 3.

 $<sup>^{\</sup>rm c}$  ATLAS and KSSU main tenance alliances, see footnote 38.

<sup>&</sup>lt;sup>d</sup> Cf. Table 3.

<sup>&</sup>lt;sup>e</sup> "Polity" is the home country's average polity-level over 1969-1989 according to the Center for Systemic Peace's Polity V Project. The polity-level ranges between -10, denoting a full autocracy, to +10, denoting a full democracy.

f The trade structure variables equal the share of all Airbus member countries and, respectively, the USA in a country's imports and exports averaged over 1974-1989. The variables are not defined for US-airlines and airlines from Airbus member countries. Trade surplus is the net trade surplus of the respective home country with the Airbus member countries and, respectively, the USA. The variables are not defined for US-airlines and for airlines from Airbus member countries.

g We focused on what the OECD labels "total official development flows (ODF)". To be pre-

cise, we recorded total receipts of ODF for each receiving country in our dataset and ODF granted by the Airbus consortium member states and by the US to calculate the shares. We considered direct aid flows between, for example, France and a receiving country here. Total ODF includes these unilateral flows as well as flows channeled through supranational organizations. Aid share is the joint share of the Airbus consortium member countries and, respectively, the share of the United States in a country's receipts of total official development aid averaged over 1974-1989. The variables are not defined for US-airlines and for airlines from Airbus member countries.

(h The Polity V Project's database is available at www.systemicpeace.org/inscrdata.html. i Main source for international trade data – i.e., bilateral import and export flows – is the Correlates of War Project's Trade Data Set as described in K. Barbieri, K., O. M. G. Keshk, B. Pollins, "Trading Data: Evaluating our Assumptions and Coding Rules", Conflict Management and Peace Science, 26 (2009), 471-491; it is available at http://correlatesofwar.org.

j Main source on development aid flows is the OECD; cf. https://stats.oecd.org/Index.aspx?

DataSetCode=BTDIXE.)

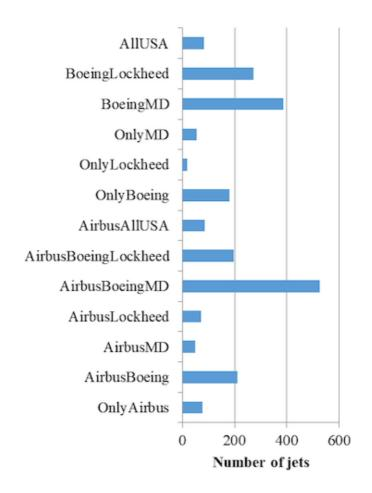
26 Formally, our airline-level dataset can be deconstructed into several subsamples according to the combination of aircraft models acquired. Figure 7 shows the number of airlines (panel on the right) and the corresponding number of acquired jets (panel on the left) by all thirteen combinations that occur in our dataset. Most notably, out of 145 airlines, 40 airlines exclusively bought Boeing wide-bodies in the observation period, 25 exclusively Airbus jets, 14 exclusively the DC-10, and 6 exclusively the L-1011 Tristar. However, these 85 airlines together merely account for 329 jets, that is, 14.8 per cent of total deliveries. In contrast, 1,886 or 85.2 per cent of delivered wide-bodies fall on less than half of all airlines, namely, 60, and these airlines acquired a mix of models of two or three different manufacturers. Note that the only airlines that acquired wide-bodies of all three American manufacturers were Delta Airlines and Pan Am, with the latter also acquiring Airbus jets. The single-largest category in terms of jets delivered is the group of airlines – among them many of the big players - that acquired a mix of Airbus and Boeing jets coupled with the DC-10 (526 jets), followed by the category of airlines having acquired a mix of Boeing jets and the DC-10 (386). Finally, 78 airlines, thus slightly more than half, exclusively acquired American jets (994 in total).



Fig. 6. McDonnell Douglas DC-10

Sloppy maintenance led to a fatal crash of an American Airlines McDonnell Douglas DC-10 and a subsequent two-month grounding in summer 1979, which had a serious impact on DC-10 sales (586 delivered between 1971 and 2001)

(American Airlines)



AllUSA
BoeingLockheed
BoeingMD
OnlyMD
OnlyLockheed
OnlyBoeing
AirbusAllUSA
AirbusBoeingLockheed
AirbusBoeingMD
AirbusLockheed
AirbusMD
AirbusBoeing
OnlyAirbus

Fig. 7. The different subsamples according to the combination of aircraft models received

(Authors' own depiction)

0

20

Number of customers

10

30

40

50

# 4. Descriptive evidence

To begin with the descriptive analysis, Figure 8 informs on the effective market size for wide-body jets by nine world regions and Figure 9 provides the percentages of the within-region distribution of the six wide-body models. Unsurprisingly, the majority of jets between 1969 and 1989, namely, 1,649, were acquired by airlines from North America (845), Europe (508), and Eastern Asia (296). As for Airbus, the biggest markets effectively were Europe and North America for the A300 (86 and 73) and, respectively, Europe and the Middle East for the A310 (68 and 31). McDonnell Douglas's DC-10 and Lockheed's L-1011 Tristar sold, also unsurprisingly, best in the North-American

market, accounting for almost 50 per cent of all deliveries; in other words, the combined Lockheed-McDonnell Douglas-market share in the North-American market was larger than Boeing's. Boeing, in turn, saw its single-highest regional market share in the Oceanic market with 81 per cent, followed by the Eastern Asian market with 69 per cent. The only regional market in which Airbus managed to grow into the position of the market leader by 1989 was the Southern Asian market (50 per cent) comprising airlines from India, Pakistan, Sri Lanka, Afghanistan, and Bangladesh; the Southern Asian market accounted for only 46 deliveries between 1969 and 1989, though, which makes it the single-smallest market in that period.

900 ■L-1011 800 700 ■DC-10 600 ■B767 500 400 ■B747 300 ■A310 200 North America Central South America 100 ■A300 Ea Middle East Gouthern Asia Geatia Fastern Asia Oceania Europe

Fig. 8. Effective market size for wide-body jets by model and region, 1969-1989

(Authors' own depiction)

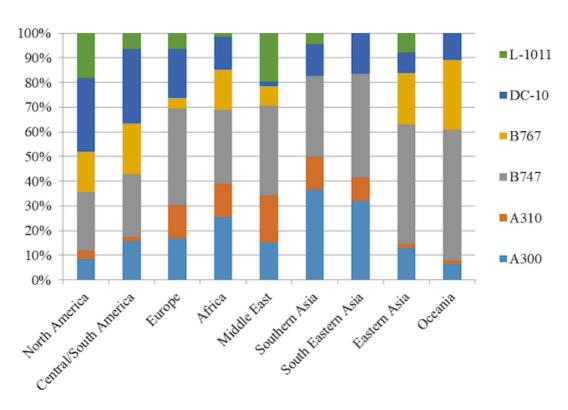


Fig. 9. Regional shares of wide-body jet models, 1969-1989

Two sided t-test on equality of mean across groups. Unequal variance in the groups is assumed. Reported are the differences in sample means and the standard errors in parentheses. Significance levels are as follows: \*p<0.10, \*\*p<0.05, \*\*\*p<0.01.

(Authors' own depiction)

Table 5. T-tests on differences in sample means on the aircraft-level, 1974-1989

Selected binary variables	Airbus vs. American manufacturers	Airbus vs. Boeing
Buyer's ownership		
Private ownership	-0.119*** (0.025)	-0.092*** (0.027)
Public ownership	+0.123*** (0.026)	+0.112*** (0.028)
Mixed ownership	-0.004 (0.763)	-0.020 (0.015)
Buyer's geographical origin		
Airbus Consortium member country	+0.092*** (0.020)	+0.085*** (0.021)
European	+0.118*** (0.024)	+0.121*** (0.025)

Central and South American / Caribbean	-0.018** (0.008)	-0.015* (0.009)
North American	-0.149*** (0.023)	-0.055** (0.024)
African	+0.031*** (0.012)	+0.024* (0.013)
Middle Eastern	+0.039** (0.016)	+0.030* (0.017)
Southern Asia	+0.033*** (0.010)	+0.034*** (0.010)
South Eastern Asia	+0.063*** (0.016)	+0.052*** (0.018)
Eastern Asia	-0.084*** (0.017)	-0.014*** (0.020)
Oceanic	-0.033*** (0.008)	-0.054*** (0.010)
Buyer's colonial ties		
to France	+0.002 (0.006)	+0.000 (0.006)
to Great Britain	+0.023 (0.022)	-0.026 (0.025)
to US	+0.006 (0.005)	+0.005 (0.005)
Commonwealth member	-0.041** (0.020)	-0.061*** (0.022)
	N = 1,810	N = 1,294

(Authors' own computations)

Table 5 shows the results of a number of statistical t-tests on differences in sample means on the aircraft-level regarding an airline's ownership status, the broad geographical location of its home country, and the presence of colonial ties of its home country to the manufacturer countries. For the observation period as a whole, we compare the sample of Airbus deliveries with the sample of all American manufacturers' deliveries, in general, and with Boeing deliveries, in particular. Is the reported difference in sample means statistically significant and positive (negative), this implies that the respective variable's mean in the Airbus sample is larger (smaller) than the mean in the American manufacturer samples. Since all displayed variables are 0-1-coded dummy variables, this is equal to saying that the proportion of deliveries exhibiting the specific characteristic is significantly higher (lower) in the Airbus sample.

The tests' implications are as follows: 1) The proportion of deliveries to privately-owned airlines is significantly larger in the American manufacturer samples, while the proportion of deliveries to state-owned airlines is significantly larger in the Airbus sample; there is no statistically significant difference regarding deliveries to airlines with mixed ownership. 2) The proportion of deliveries to Airbus consortium member countries is significantly larger in the Airbus sample. 3)

The proportion of deliveries to airlines from Europe, Africa, the Middle East, Southern Asia, and South Eastern Asia 35 is generally significantly larger in the Airbus sample, and largest for deliveries to airlines from Europe. Interestingly, the coefficient for deliveries to airlines from Europe as a whole is larger than that for deliveries to Airbus member countries. 4) The proportion of deliveries to airlines from Central and South America and the Caribbean, North America, East Asia, and Oceania is generally significantly larger in the American manufacturer samples; with the exception of Oceania, this distribution is less pronounced in the Boeing subsample. 5) There is no statistically significant difference in sample means when looking at colonial ties to the Airbus member countries France and Great Britain or to the United States. 6) However, the proportion of deliveries to airlines from Commonwealth countries (including but not exhausted by former British colonies) is significantly larger in the American manufacturer samples, and larger in the Boeing subsample compared to all American manufacturers. This probably owes to the fact that the Lockheed Tristar was exclusively equipped with Rolls-Royce turbofan engines manufactured in England. British Airways flew the Tristar as did a couple of airlines based in the Commonwealth. <sup>36</sup>



Fig. 10. Lockheed L-1011 Tristar

The commercial failure of the Tristar prompted Lockheed to withdraw from passenger aircraft production in 1985 (250 delivered between 1972 and 1985)

(Cathay Pacific Airways)

We perform the same exercise on the airline-level dataset, too. Tables 6 and 7 provide the results. Compared is the subset of airlines that acquired Airbus jets – and possibly American models in addition – with the remaining subset of airlines that did not acquire Airbus jets at all, but exclusively American models (column in the middle of Tables 6 and 7). Additionally, we compare the subset of airlines that exclusively acquired Airbus jets with all remaining airlines – that is, such that did acquire a mix of Airbus and American models and such that focused on American models entirely (column on the far right in Tables 6 and 7). The interpretation of the test output is the same as above.

31

In all, the results from the t-tests are not as clear as above, when looking at the aircraft-level dataset. The main reason is that switching from aircraft- to airline-level eliminates information on the number of deliveries per airline which works in the above exercise like a sort of frequency weighting; now it is not the frequent, big buyers' characteristics that inflate the results. The tests' implications can be summarized as follows: 1) The proportion of deliveries to privatelyowned airlines is significantly larger among the airlines that acquired American models exclusively, while the proportion of deliveries to state-owned airlines and such of mixed ownership is significantly larger in the subset of Airbus-acquiring airlines. However, when refocusing on airlines that exclusively acquired Airbus jets, the significant differences vanish. 37 2) The proportion of airlines from Airbus consortium member countries is not significantly larger in the subset of Airbus-acquiring airlines than in the reference group. 3) Among the Airbus-acquiring airlines are significantly more European and South Eastern Asian airlines and significantly less North-American airlines. When turning to the exclusive Airbus customers, only the latter remains significant. 4) There is still no statistically significant difference in sample means when looking at colonial ties to the Airbus member countries France and Great Britain or to the United States; the Commonwealth effect found above also vanishes. 5) Among the airlines that exclusively acquired Airbus jets, we find significantly more airlines that had no long-established customer relationship with Boeing reaching back to 1969, when the B747 appeared,

or even farther in the past (i.e., the narrow-body-only era). As evident from Table 7, and matching this finding, airlines that became exclusive Airbus wide-body customer were significantly younger, namely, by 12 years on average. 6) While being a member in either the ATLAS or the KSSU maintenance alliance might have created some path dependency effects with respect to ordering more strongly Boeing or (McDonnell-) Douglas wide-bodies, we do not find evidence that this influenced the decision to buy or not to buy Airbus aircraft. <sup>38</sup>

Table 6. T-tests on differences in sample means on the airline-level, binary variables only, 1974-1989

Selected bin- ary variables	All airlines acquiring Airbus jets vs. all airlines not acquiring Airbus jets	All airlines exclusively acquiring Airbus jets vs. all airlines acquiring a mix of Airbus and other jets and all airlines not acquiring Airbus jets
Buyer's own- ership		
Private own- ership	-0.137* (0.080)	-0.033 (0.109)
Public owner- ship	+0.110* (0.083)	+0.027 (0.111)
Mixed owner- ship	+0.066* (0.043)	+0.035 (0.047)
Instable own- ership	-0.038* (0.022)	-0.025* (0.014)
Buyer's geo- graphical ori- gin		
Airbus Consortium member country	+0.047 (0.056)	+0.043 (0.080)
European	+0.151** (0.074)	+0.070 (0.103)
Central and South Amer- ican / Carib- bean	-0.028 (0.047)	+0.085 (0.079)
North Amer- ican	-0.192*** (0.062)	-0.185*** (0.055)
African	-0.034 (0.012)	+0.027 (0.081)
Middle East- ern	+0.004 (0.054)	-0.045 (0.063)
Southern Asia	+0.006 (0.033)	-0.002 (0.044)

How Much Does Airbus's Rise Over 1974-1989 Owe to "Political Sales"? A Pledge For a Statistical Approach

South Eastern Asia	+0.104*** (0.038)	-0.010 (0.045)
Eastern Asia	-0.002 (0.044)	+0.005 (0.060)
Oceanic	-0.009 (0.030)	+0.055 (0.057)
Buyer's colonial ties		
to France	-0.045 (0.041)	+0.013 (0.060)
to Great Britain	+0.001 (0.075)	+0.045 (0.104)
to US	+0.015 (0.015)	-0.008 (0.008)
Commonwealth member	-0.062 (0.070)	+0.015 (0.095)
Path dependency in buyer's customer relations		
No Boeing customer prior to 1974	-0.093 (0.081)	+0.298*** (0.107)
Membership in ATLAS maintenance alliance	+0.076** (0.033)	-0.042** (0.019)
Membership in KSSU maintenance alliance	+0.033 (0.029)	-0.034** (0.017)
	N = 145	N = 145

Two-sided t-test on equality of mean across groups. Unequal variance in the groups is assumed. Reported are the differences in sample means and the standard errors in parentheses. Significance levels are as follows: \*p<0.10, \*\*p<0.05, \*\*\*p<0.01.

(Authors' own computations)

Table 7. T-tests on differences in sample means on the airline-level, additional continuous variables, 1974-1989

Selected continuous variables	bus jets vs. all airlines	All airlines exclusively acquiring Airbus jets vs. all airlines acquiring a mix of Airbus and other jets and all airlines not acquiring Airbus jets
Path dependency in buyer's customer relations		
Foundation year	+0.926 (2.935)	+12.12*** (3.816)
Buyer's home country's level of polity		
Polity	-1.332 (1.318)	-1.442 (1.810)
Buyer's home country's im- port depend- ency		

Import share of Airbus Consortium member countries	+3.907* (2.455)	+0.600 (3.446)
Import share of USA	-3.658* (2.774)	-2.808 (3.151)
Buyer's home country's net trade position		
Trade surplus with Airbus Consortium member countries	-794.1* (437.2)	-607.0 (588.5)
Trade surplus with USA	+1,083 (901.3)	-234.0 (1,129)
Buyer's home country's dependency on development aid		
Aid share of Airbus Consortium member countries	+0.357 (2.373)	+0.719 (2.863)
Aid share of USA	-1.170 (1.779)	-1.344 (1.374)
	N = 126	N = 126

T-test on equality of mean across groups. Unequal variance in the groups assumed. Reported are the differences in sample means and the standard errors in parentheses. Significance levels are as follows: \*p<0.10, \*\*p<0.05, \*\*\*p<0.01.

(Authors' own computations)

Moreover, 6) Airlines do not significantly vary in terms of the polity-level of their home countries. 7) As for import dependency as a crude measure of trading partner taste, the import share of the Airbus Consortium member countries is significantly larger in the subset of Airbus-acquiring airlines, while the import share of the United States is significantly larger in the reference group. <sup>39</sup> 8) The average trade surplus of an airline's home country with the Airbus Consortium member countries taken together is significantly larger in the reference group of airlines not having acquired Airbus jets at all. <sup>40</sup> 9) Finally, there is no significant difference between the subsets as to the aid share of an airline's home country that is attributable to the Airbus Consortium member countries and the US.

### 5. Concluding remarks

Our descriptive inquiry into the distribution of the characteristics of the aircraft deliveries and the airlines in our datasets is the first step into investigating the political nature of wide-body aircraft sales in Airbus's formative period. At the end of this period, Airbus had risen into a serious competitor of Boeing, outperforming Lockheed and McDonnell Douglas alike. The reader familiar with the literature on Airbus's rise and the evolution of the duopoly with Boeing will not be surprised by part of our findings, for example, on the geographical

origin of Airbus customers. The literature has discussed this aspect. However, to the best of our knowledge, we provide the first study that explicitly provides statistical hard facts on the universe of widebody aircraft delivered between 1969 and 1989.

What are our findings on the political nature of aircraft sales so far? 35 Based on the distribution of aircraft and airline characteristics (including the characteristics of airlines' home countries), there is suggestive evidence that seems to confirm our alternative hypothesis H1.1 - Airbus (Boeing) sold significantly more (less) likely to stateowned airlines than to privately-owned ones - and H4.1 - the larger the weight of the Airbus consortium member countries (the US) as trading partner(s) of a country, the more likely did an airline of that country buy Airbus (Boeing) aircraft -; and there is evidence that seems to reject H2.1 - Airbus (Boeing) sold significantly more (less) likely to airlines from low-polity countries than to high-polity ones -, H3.1 - airlines from former French and British (US) colonies significantly more likely bought Airbus (Boeing) aircraft -, and H5.1 - the larger the development aid flows from the Airbus consortium member countries (the US) to a receiving country, the more likely did an airline of that country buy Airbus (Boeing) aircraft. It is important to note, however, that our evidence is very tentative, because our descriptive exercise based on mean comparison tests is a form of univariate analysis – that is, only one variable is analysed at a time, under the formal assumption that there is no relationship with the other variables. For example, all US and most North American airlines were privately-owned; it is a priori not clear whether ownership was what mattered or geographical origin. This owes to the fact that the variables for which we reproduce the t-test results in Tables 5 to 7 are, in fact, not independent from each other. Hence the natural next step is to extend our framework to multivariate analysis enabling us to control for specific characteristics when analysing another characteristic. 41

# 6. Appendix

Table A1. Non-Soviet jet aircraft types entering airline service until 1987

A	В.	C	D	E	. F	G	
Aircraft type	Country	Launch	Aisles	Engines	Max.	Max. range	Total
,,,,,,,,,,,,,,,,,,,,,,,,,,,,,,,,,,,,,,,	,	to end of		and	seats	(1,000 km)	built
		production		position		(-,,	
DeHavilland Comet	UK	1952-1964	1	4 w	60-119	2.4-6.9	114
Sud Aviation Caravelle	F	1959-1972	1	2 r	80-140	1.5-3.6	282
Boeing B-707	US	1958-1982	1	4 w	179-219	8.0-9.3	763
Douglas DC-8	US	1959-1972	1	4 w	177-259	5.9-10.8	556
Boeing B-720	US	1960-1967	1	4 w	165	5.8-6.7	154
Convair Coronado	US	1960-1965	1	4 w	100-149	4.4-5.8	102
Vickers VC-10	UK	1964-1970	1	4 r	135-176	9.8-11.5	40
Boeing B-727	US	1964-1984	1	3 r	131-189	3.1-4.0	1,832
Hawker-Siddeley Trident	UK	1964-1978	1	3 r	103-180	2.8-4.6	117
British Aerospace	UK	1965-1981	1	2 r	79-119	2.0-3.5	244
BAC 1/11							
McDonnell Douglas	US	1965-1999	1	2 r	90-172	2.3-3.8	2,167
DC-9/MD-80							
Boeing B-737	US	1968-	1	2 w	124-189	3.4-10.2	10,586ª
		today					
Boeing B-747	US	1970-	2	4 w	400-660	9.8-15.4	1,559ª
		today					
McDonnell Douglas	US	1971-2001	2	2w + 1r	380-410	10.0-13.4	586
DC-10/MD-11							
Lockheed L-1011 Tristar	US	1972-1984	2	2w + 1r	315-400	7.7-9.9	250
Airbus A300	F/D	1974-2007	2	2 w	345	3.4-7.0	561
Dassault Mercure	F	1974-1975	1	2 w	150	1.7	11
Aérospatiale/British	F/UK	1976-1979	1	4 w	92, 100	6.7	20
Aerospace Concorde							
Boeing 767	US	1982-	2	2 w	290-375	6.0-12.3	1,200ª
		today					
Boeing 757	US	1983-2004	1	2 w	221-295	5.4-7.3	1,050
Airbus A310	F/D	1983-1998	2	2 w	280	5.6-9.6	255
	-						

<sup>&</sup>lt;sup>a</sup> As of late November 2020.

- A Listed are all Western-built passenger jets used for major routes, thus regional jets are excluded. All civil variants of a specific type and their data are included even if produced after 1989.
  - B Country/countries of main producer(s). D: Germany, F: France, UK: United Kingdom, US: United States.
    - C Ranked according to first regular passenger flight.
    - D Wide-body aircraft have got two aisles by definition.
    - E Engines mounted at the rear (r) and/or under the wing (w).
- F Wide-body aircraft are/were typically delivered with a two or three-class configuration and were thus equipped with just two thirds of the seats.
- G The operation range is difficult to specify depending on the capacity utilization. Usually the range at normal capacity is two thirds of the maximum.
  - H Without aircraft of military versions.

(All details taken from the German and English Wikipedia articles on the aircraft types)

Table A2. Top Five customers per manufacturer by cumulated deliveries over 1969-1989

Airline	Country	Cumulated deliveries	Over	Share in all deliveries of the respective manufacturer
A) Airbus A300/310				
Air France	France	33	1974- 1989	6.8 %
Lufthansa	Ger- many	32	1976- 1989	6.6 %
Eastern Airlines	USA	32	1977- 1983	6.6 %
Pan Am	USA	28	1984- 1987	5.8 %
American Airlines	USA	25	1988- 1989	5.2 %
B) Boeing B747/B767				
Japan Airlines	Japan	79	1970- 1989	7.6 %
American Airlines	USA	61	1970- 1988	5.9 %
All Nippon Airlines	Japan	59	1978- 1989	5.7 %
Pan Am	USA	45	1969- 1979	4.3 %
Qantas	Australia	45	1971- 1989	4.3 %
C) Lockheed L-1011 Tristar				
Delta Airlines	USA	43	1973- 1983	17.3 %
Eastern Airlines	USA	40	1972- 1978	16.1 %
Trans World Airlines	USA	38	1972- 1982	15.3 %
All Nippon Airways	Japan	21	1973- 1978	8.4 %
British Airways	Great Britain	21	1974- 1981	8.4 %
D) McDonnell Douglas DC-10				
US Air Force	USA	60	1981- 1988	13.4 %

USA	42	1971-1982	9.4 %
USA	35	1971-1980	7.8 %
USA	22	1972-1974	4.9 %
Japan	22	1976-1988	4.9 %
	USA USA	USA 35 USA 22	USA421971-1982USA351971-1980USA221972-1974Japan221976-1988

(Authors' dataset)

Table A3. Cumulated aircraft deliveries per first customer over 1974-1989 by type

Code	Airline	A300	A310	B747	B767	L-1011	MD-11
1	Aer Lingus	_	-	2	-	_	-
2	Aerocondor	1	-	-	-	-	-
3	Aerolineas Argentinas	-	-	7	-	-	-
4	Aeroméxico	-	-	-	-	-	4
5	Air Afrique	3	-	1	-	-	3
6	Air Algerie	-	2	-	-	-	-
7	Air Canada	-	-	7	19	16	-
8	Air China	-	-	1	2	-	-
9	Air France	24	9	36	-	-	-
10	Air Gabon	-	-	1	-	-	-
11	Air India	3	6	13	-	-	-
12	Air Inter	6	-	-	-	-	-
13	Air Lanka	-	-	-	-	2	-
14	Air Madagascar	-	-	1	-	-	-
15	Air Mauritius	-	-	-	2	-	-
16	Air New Zealand	-	-	6	4	-	8
17	Air Niugini	-	1	-	-	-	-
18	Air Seychelles	-	-	1	-	-	-
19	Air Siam	1	-	-	-	-	1
20	Air Zaire	-	-	-	-	-	2
21	Air Zimbabwe	-	-	1	-	-	-
22	Alitalia	8	-	17	-	-	8
23	All Nippon Airways	-	-	20	39	21	-
24	American Airlines	25	-	16	45	-	35
25	Ansett	-	-	-	5	-	-
26	Ariana Afghan Airlines	-	-	-	-	-	1
27	Austrian Airlines	-	2	-	-	-	-
28	Avianca	-	-	1	-	-	-

29	Balair	-	1	-	-	-	1
30	Bavaria Germanair	1	-	-	-	-	-
31	Biman Bangladesh Airlines	-	-	-	-	-	1
32	Braathens	-	-	-	2	-	-
33	Braniff International Airways	-	-	5	-	-	-
34	Britannia Airways	-	-	-	8	-	-
35	British Airtours	-	-	-	-	2	-
36	British Airways	-	-	25	-	21	-
37	British Caledonian Airways	-	2	-	-	-	8
38	British Overseas Airways Corporation (BOAC)	-	-	15	-	-	-
39	BWIA International	-	-	-	-	4	-
40	Cameroon Airlines	-	-	1	-	-	-
41	Canadian Airlines International	-	-	-	8	-	-
42	Cathay Pacific	-	-	17	-	2	-
43	China Airlines	9	-	10	2	-	-
44	China Eastern Airlines	2	-	-	-	-	-
45	Citicorp Leasing	-	-	-	-	-	3
46	Civil Aviation Administration of China (CAAC)	1	5	7	4	-	-
47	Condor	-	5	2	-	-	3
48	Continental Airlines	3	-	4	-	-	18
49	Court Line Aviation	-	-	-	-	2	-
50	CP Air	-	-	4	-	-	7
51	Cruzeiro	2	-	-	-	-	-
52	Cyprus Airways	-	4	-	-	-	-
53	Delta Airlines	-	-	5	30	43	5
54	Eastern Airlines	32	-	-	-	40	-
55	Egypt Air	8	-	2	5	-	-
56	El Al	-	-	7	4	-	-
57	Emirates	1	2	-	-	-	-
58	Ethiopian Airlines	-	-	-	3	-	-
59	Finnair	-	-	-	-	-	3
60	Garuda Indonesia	9	-	6	-	-	6
61	Germanair	2	-	-	-	-	-
62	Ghana Airways	-	-	-	-	-	1
63	Gulf Air	-	-	-	6	7	-
64	Hapag-Lloyd	2	5	-	-	-	-
65	Iberia	6	-	9	-	-	9
66	Indian Airlines	10	-	-	-	-	-
67	Interflug	-	3	-	-	-	-

68	Iran Air	8	-	7	-	-	-
69	Iraqi Airways	-	-	3	-	-	-
70	Japan Airlines	-	-	65	14	-	22
71	Japan Asia Airways	-	-	1	-	-	-
72	Kar-Air	2	-	-	-	-	-
73	Kenya Airways	-	3	-	-	-	-
74	KLM	-	10	24	-	-	11
75	Korean Airlines	17	-	18	-	-	3
76	Kuwait Airways	3	8	4	3	-	-
77	Laker Airways	3	-	-	-	-	11
78	LAN Chile	-	-	-	2	-	-
79	La Tur Airlines	2	-	-	-	-	-
80	Lauda Air	-	-	-	2	-	-
81	LOT	-	-	-	2	-	-
82	LTU	-	-	-	-	3	-
83	LTU Süd	-	-	-	3	-	-
84	Lufthansa	18	14	35	-	-	11
85	Malaysian Airline System	4	-	5	-	-	3
86	Martinair	-	2	2	1	-	4
87	Mexicana	-	-	-	-	-	5
88	Middle East Airlines	-	-	3	-	-	-
89	National Airlines	-	-	2	-	-	15
90	Nigeria Airways	-	4	-	-	-	3
91	Northwest Airlines	-	-	43	-	-	22
92	Olympic Airways	8	-	2	-	-	-
93	Overseas National Airways	-	-	-	-	-	5
94	Pacific Southwest Airlines	-	-	-	-	5	-
95	Pacific Western Airlines	-	-	-	2	-	-
96	Pakistan International Airlines	4	-	2	-	-	4
97	Pan Am	12	16	45	0	12	1
98	Philippine Airlines	5	-	4	-	-	2
99	Piedmont Airlines	-	-	-	6	-	-
100	Qantas	-	-	33	12	-	-
101	Royal Air Maroc	-	-	1	-	-	-
102	Royal Jordanian	-	5	3	-	8	-
103	Sabena	-	3	3	-	-	5
104	SAS	4	-	6	4	-	5
105	Saudia	11	-	22	-	16	-
106	Singapore Airlines	8	11	39	-	-	7

107	Somali Airlines	-	1	-	-	-	-
108	South African Airways	7	-	15	-	-	-
109	Swissair	-	9	7	-	-	13
110	Syrian Arab Airlines	-	-	2	-	-	-
111	TACA International Airlines	-	-	-	1	-	-
112	TAP	-	3	4	-	5	-
113	Thai Airways	20	2	8	-	-	5
114	Toa Domestic Airlines	10	-	-	-	-	-
115	Trans Australia Airlines	5	-	-	-	-	-
116	Trans European Airways	2	-	-	-	-	-
117	Trans International Airlines	-	-	-	-	-	3
118	Transamerica Airlines	-	-	3	-	-	-
119	Transbrasil	-	-	-	3	_	-
120	Tunisair	1	-	-	-	_	-
121	Turkish Airlines	-	12	-	-	_	3
122	TWA	-	-	23	10	38	-
123	United Airlines	-	-	23	19	_	42
124	UTA	-	-	8	-	_	6
125	Varig	2	-	8	7	-	10
126	VASP	3	-	-	-	-	-
127	Wardair	-	12	3	-	-	2
128	Western Airlines	-	-	-	-	-	13
129	World Airways	-	-	3	-	-	9
130	YAT Yugoslav Airlines	-	-	-	-	-	2
131	Zambia Airways	-	-	-	-	-	1
132	Cargolux	-	-	2	-	-	-
133	Federal Express	-	-	-	-	-	11
134	Flying Tiger Line	-	-	6	-	-	-
135	Nippon Cargo Airlines	-	-	4	-	-	-
136	Seaboard World Airlines	-	-	4	-	-	-
137	Abu Dhabi Amiri Flight	2	-	1	-	-	-
138	Algerian Government	-	-	-	-	1	-
139	Brunei Government	-	1	-	-	-	-
140	General Electric	1	-	-	-	-	-
141	Iran Air Force	-	-	4	-	-	-
142	Iraqi Government	-	-	1	-	-	-
143	Jordanian Government	-	-	-	-	1	-
144	Saudi-Arabian Government	-	-	2	-	-	-
145	USAF	-	-	4	-	-	60

How Much Does Airbus's Rise Over 1974-1989 Owe to "Political Sales"? A Pledge For a Statistical Approach

Codes 1 to 131 represent passenger airlines (with, possibly, a cargo branch). Codes 132 to 136 represent pure cargo airlines. Codes 137 to 145 represent miscellaneous military and non-military customers.

(Authors' dataset)

### **NOTES**

- 1 J. G. Francis, A. F. Pevzner, "Airbus and Boeing: Strengths and Limitations of Strong States", Political Science Quarterly, 121/4 (2006), 629-651, here 633-636.
- 2 G. R. Simonson, "The Demand for Aircraft and the Aircraft Industry, 1907-1958", Journal of Economic History, 20/3 (1960), 361-382. R. Higham, "Government, Companies, and National Defense: British Aeronautical Experience 1918-1945 as the Basis for a Broad Hypothesis", Business History Review, 39/3 (1965), 323-347. R. C. Levin, "The Semiconductor Industry", in R. R. Nelson (ed.), Government and Technological Progress. A Cross-Industry Analysis (New York et al.: Pergamon Press, 1982), 9-100. B. G. Katz, A. Phillips, "The Computer Industry", in R. R. Nelson (ed.), Government and Technological Progress. A Cross-Industry Analysis (New York et al.: Pergamon Press, 1982), 163-232. D. C. Mowery, N. Rosenberg, "The Commercial Aircraft Industry", in R. R. Nelson (ed.), Government and Technological Progress. A Cross-Industry Analysis (New York et al.: Pergamon Press, 1982), 101-161. D. E. H. Edgerton, "Technical Innovation, Industrial Capacity and Efficiency: Public Ownership and the British Military Aircraft Industry, 1935-48", Business History, 26/3 (1984), 247-279. J. Streb, "Technologiepolitik im Zweiten Weltkrieg. Die staatliche Förderung der Synthesekautschukproduktion im deutschamerikanischen Vergleich", Vierteljahrshefte für Zeitgeschichte, 50/3 (2002), 367-397. K. Hayward, "Government and British Civil Aerospace 1945-64", Journal of Aeronautical History, 8/4 (2018), 100-136.
- 3 D. D. Lee, "Herbert Hoover and the Development of Commercial Aviation, 1921-1926", Business History Review, 58/1 (1984), 78-102. W. F. Trimble, "The Naval Aircraft Factory, the American Aviation Industry, and Government Competition, 1919-1928", Business History Review, 60/2 (1986), 175-198. G. Klepper, "Entry into the Market for Large Transport Aircraft", European Economic Review, 34/4 (1990), 775-803, here 776.
- 4 D. C. Mowery, N. Rosenberg, "Technical Change in the Commercial Aircraft Industry, 1925–1975", Technological Forecasting and Social Change, 20/4 (1981), 347–358. Francis, Pevzner, op. cit., 629–630, 636–638; D. Burigana, « L'Europe, s'envolera-t-elle? Le lancement d'Airbus et le sabordage d'une

- coopération aéronautique "communautaire" (1965-1978) », Journal of European Integration History, 13/1 (2007), 91-109, here 109. Specifically on the Buy American Act of 1933, cf. L. A. Knapp, "The Buy American Act: A review and assessment", Columbia Law Review, 61/3 (1961), 430-462.
- 5 R. H. K. Vietor, "Contrived Competition: Airline Regulation and Deregulation, 1925-1988", Business History Review, 64/1 (1990), 61-108.
- 6 Vietor, op. cit., 68-96. J. Bowen, The Economic Geography of Air Transportation: Space, Time, and the Freedom of the Sky (London/New York: Routledge, 2010), here 21, 54.
- The two large and privately owned American international carriers, Pan American World Airways (Pan Am) and Trans World Airlines (TWA), were allowed to operate only a few (Pan Am) or a quite restricted number (TWA) domestic routes, whereas airlines with names such as Eastern, Western, Southern or Northwest Orient Airlines (the latter with route rights to East Asia) shared most of the domestic market with companies still existing today such as American Airlines (AA), Delta Airlines (DA), and United Airlines (UA). Cf. Bowen, op. cit., 18-22. S. Borenstein, "The Evolution of U.S. Airline Competition", Journal of Economic Perspectives, 6/2 (1992), 45-73. G. N. Cook, "A Review of History, Structure, and Competition in the U.S. Airline Industry", Journal of Aviation/Aerospace Education & Research, 7/1 (1996), 33-42.
- 8 K. Hayward, "Politics and European Aerospace Collaboration: The A300 Airbus", Journal of Common Market Studies, 14/? (1975), 354-367, here 354. D. W. Thornton, Airbus Industrie: The Politics of an International Industrial Collaboration (New York: Palgrave Macmillan, 1995), here 45-66. C. M. Andres, Die bundesdeutsche Luft- und Raumfahrtindustrie 1945-1970: Ein Industriebereich im Spannungsfeld von Politik, Wirtschaft und Militär (Frankfurt et al.: Peter Lang, 1996). S. McGuire, Airbus Industrie: Conflict and Cooperation in US-EC Trade Relations (Basingstoke et al.: Palgrave Macmillan, 1997), here 37-39. U. Kirchner, Geschichte des bundesdeutschen Verkehrsflugzeugbaus: Der lange Weg zum Airbus (Frankfurt/New York: Campus, 1998). Francis, Pevzner, op. cit., 638. D. Burigana, "La France, la RFA et la coopération aéronautique en Europe (1955-1989)", in C. Defrance, U. Pfeil (eds), La Construction d'un espace scientifique commun ? La France, la RFA et l'Europe après le "choc de Spoutnik" (Brussels: Peter Lang et al., 2012), 269-291. M. Kechidi, D. Talbot, "Les mutations de l'industrie aéronautique civile française: Concentration, externalisation et firme-pivot", Entreprises et Histoire, 73/4 (2013), 75-88. T. Raabe, Hochfliegende Ambitionen. Die Bundesreg-

ierungen und das Airbus-Projekt (1969-1981) (Frankfurt: Campus, 2020). R. Ahrens, "The Importance of being European: Airbus and West German Industrial Policy from the 1960s to the 1980s", Journal of Modern European History 18/1 (2020), 63-78.

- 9 I. McIntyre, Dogfight: The Transatlantic Battle over Airbus (Westport: Praeger, 1992), 82-83; Burigana, op. cit., 93.
- G. Sciacco, "L'accord Eastern Airlines Airbus : quand innovation technologique se conjugue avec audace marketing", Entreprises et Histoire, 73/4 (2013), 161-169. On the importance of Eastern Airlines as a customer for Airbus, also G. E. Bugos, "The Airbus Matrix: The Reorganization of the Postwar European Aircraft Industry", in F. H. Heller, J. R. Gillingham (eds.), The United States and the Integration of Europe: Legacies of the Postwar Era (New York: Palgrave Macmillan, 1996), here 394. McGuire, op. cit., 52-54. P. K. Lawrence, D. W. Thornton, Deep Stall: The Turbulent Story of Boeing Commercial Airplanes (Aldershot/Burlington: Routledge, 2005), 65.
- 11 R. Baldwin, P. Krugman, "Industrial Policy and International Competition in Wide-bodied Jet Aircraft", in R. E. Baldwin (ed.), *Trade Policy Issues and Empirical Analysis* (Chicago: Chicago University Press, 1988), 45–78, here 51. Klepper, op. cit., 775. Francis, Pevzner, op. cit., 644.
- L. Bogdan, L'Épopée du ciel clair : de Lindbergh à l'Airbus (Paris: Hachette, 1988), 423-427; D. Hickie, "Airbus Industrie: A Case Study in European High Technology Cooperation", in U. Haupert (ed.), State Policies and Techno-Industrial Innovation (London/New York: Routledge, 1991), 187-212, here 191-193. On Boeing as the only Full-Scale Integrated Military-Civilian Aerospace Company, C. Depeyre, "Boeing Boeing: la dualité civil-militaire, source d'un rebond stratégique dans l'ère post-guerre froide", Entreprises et Histoire, 73/4 (2013), 58-74.
- McGuire, op. cit., 48-90. Cf. as well N. Pavcnik, "Trade Disputes in the Commercial Aircraft Industry", The World Economy, 25/5 (2002), 733-751. R. J. Carbaugh, J. Olienyk, "Boeing-Airbus Subsidy Dispute: A Sequel", Global Economy Journal, 4/6 (2004), 1-9. W. Maennig, S. Wittig, "WTO Dispute Settlement Proceedings: European Support for Airbus in the Spotlight", Intereconomics 45/3 (2010), 180-187. J. Olienyk, R. J. Carbaugh, "Boeing and Airbus: Duopoly in Jeopardy?", Global Economy Journal 11/1 (2011), 1-9. S. Wittig, "Transatlantic trade dispute: Solution for Airbus-Boeing under Biden?", Intereconomics 56/1 (2021), 23-31, here 23.

- 14 B. A. Majumdar, "Upstart or Flying Start? The Rise of Airbus Industrie", The World Economy 10/4 (1987), 497-518, here 502-506. P. Muller, "La transformation des modes d'action de l'État à travers l'histoire du programme Airbus", Politiques et management public, 7/1 (1989), 247-272; R. Sarathy, "Beyond shelter: Global Competition and Airbus' Strategic Evolution", in A. M. Rugman, A. Verbeke (eds.), Research in Global Strategic Management. Vol. 4: Global Competition Beyond the Three Generics (Greenwich/London: JAI Press, 1993), 125-151, here 136; J.-M. Zuliani, G. Jalabert, "L'industrie aéronautique européenne : organisation industrielle et fonctionnement en réseaux", Espace géographique, 34/2 (2005), 117-123.
- Related to this argument is the idea that Airbus' success has fundamentally built on organizational innovation, too; cf., for example, M. Kechidi, "From 'Aircraft Manufacturer' to 'Architect-Integrator': Airbus's Industrial Organization Model", International Journal of Technology and Globalisation, 7/1-2 (2013), 8-22. Kechidi, Talbot, op. cit., 82-88. M. Kechidi, "From A300 to A350: Technical and Organisational Innovation Trajectory of Airbus", Nacelles: Passé et present de l'aéronautique et du spatial, 6 (Spring 2019) [http://revues.univ-tlse2.fr/pum/nacelles/index.php?id=795; accessed 29 December 2020].
- Hickie, op. cit., 192. Francis, Pevzner, op. cit., 629-630. W. Sandholtz, W. Love, "Dogfight over Asia: Airbus vs. Boeing", Business and Politics, 3/2 (2001), 135-156. C. Crombez, S. Van Kerckhoven, W. Van Gestel, "Political Business Strategies and the Political Economy of Transatlantic Trade: Airbus and Boeing", Review of Business and Economics, 56/2 (2011), 224-243.
- Sandholtz, Love, op. cit., 150. For a related definition of a firm's or a business's "political behavior", J. J. Boddewyn, "Political Resources and Markets in International Business: Beyond Porter's Generic Strategies", Research in Global Strategic Management, 4 (1993), 83-99, here 85-86.
- 18 Sandholtz, Love, op. cit., 152-153.
- 19 Francis, Pevzner, op. cit., 644-645.
- 20 For corruption in the aircraft business, "Airbus's secret past", The Economist, June 12, 2003, and "Airbus agrees to pay a huge fine to settle a bribery case", *ibid.*, January 31, 2020.
- 21 A non-statistical alternative would be to concentrate on a manageable number of case studies. But that would probably not add much to the existing literature.

- 22 Airbus' first narrow-body, the A320, went into service in March 1988.
- 23 J. Newhouse, The Sporty Game (New York: Alfred A. Knopf, 1983), 59-66.
- 24 On the function as guarantor, Newhouse, op. cit., 194.
- D. A. Irwin, N. Pavcnik, "Airbus versus Boeing Revisited: International Competition in the Aircraft Market", *Journal of International Economics*, 64/2 (2004), 223-245, here 226.
- 26 Newhouse, op. cit., 39-40.
- 27 This assessment is broadly backed by Hickie, op. cit., 192.
- D. Acemoglu, S. Johnson, J. A. Robinson, "The Colonial Origins of Comparative Development: An Empirical Investigation", The American Economic Review, 91/5 (2001), 1369-1401. M. Lange, "British Colonial Legacies and Political Development", World Development, 32/6 (2004), 905-922. A. J. Asongazoh, "Post-Colonial Colonialism: An Analysis of International Factors and Actors Marring African Socio-Economic and Political Development", The Journal of Pan African Studies, 3/10 (2010), 62-84. G. Austin, "African Economic Development and Colonial Legacies", International Development Policy, 1/1 (2010), 11-32. A. Lee, K. A. Schultz, "Comparing British and French Colonial Legacies: A Discontinuity Analysis of Cameroon", Quarterly Journal of Political Science, 7/4 (2012), 1-46. R. Maseland, "Is Colonialism History? The Declining Impact of Colonial Legacies on African Institutional and Economic Development", Journal of Institutional Economics, 14/2 (2018), 259-287.
- 29 Sandholtz, Love, *op. cit.*, 153-154, on the case of Japan, which had a large and persistent trade surplus with the US in the 1970s and 1980s. Supposedly, JAL and ANA were urged by the government in some way to buy exclusively American jets to help reduce Japan's trade surplus so as to avoid trade tensions.
- L. M. Imbeau, Donor Aid the Determinants of Development Allocations to Third World Countries: A Comparative Analysis (New York: Peter Lang, 1989). D. H. Lumsdaine, Moral Vision in International Politics: the Foreign Aid Regime, 1949-1989 (Princeton: Princeton University Press, 1993). P. J. Schraeder, B. Taylor, S. W. Hook, "Clarifying the Foreign Aid Puzzle: A Comparison of American, Japanese, French, and Swedish Aid Flows", World Politics, 50/2 (1998), 294-323. A. Alesina, D. Dollar, "Who Gives Foreign Aid to Whom and Why?", Journal of Economic Growth, 5/1 (2000), 33-63. J.-C. Berthélemy, "Bilateral Donors' Interest vs. Recipients' Development Motives

- in Aid Allocation: Do all Donors Behave the Same?", Review of Development Economics, 10/2 (2006), 179-194.
- Our principle sources were the production lists to be found at the internet sites www.planespotters.net (all manufacturers except for Lockheed) and www.airfleets.net (Lockheed).
- In total, 2,255 aircraft are recorded in the production lists. We dropped all aircraft "not built" (37) and all aircraft built for test purposes only (3).
- 33 Miscellaneous customers include military (e.g. US Air Force) and nonmilitary governmental (e.g., Abu Dhabi Amiri Flight) customers, as well as one private company (i.e., General Electric).
- 34 For example, Germanair, the first German A300 first-hand customer, was merged with Bavaria Fluggesellschaft into Bavaria Germanair in 1977, which in turn was acquired by Hapag-Lloyd in 1979.
- 35 Deliveries to the last three form the "Silk Road" deliveries; e.g. Newhouse, op. cit., 38.
- Originally, Rolls-Royce engines were also planned for the Airbus jets, but Rolls-Royce decided to concentrate on the Tristar and thus in retrospect backed the wrong horse, cf. the accounts of contemporaries in E. Chadeau (ed.), Airbus, un succès industriel européen: Industrie française et coopération européenne, 1965-1972 (Paris: Ed. Rive Droite, 1995), 28-29 (J.-C. Malroux), 40-44, 47 (R. Béteille), 68-69 (E. Besambert), 149-150 (J. Calmon).
- We introduced a fourth category of ownership, namely, "unstable ownership", to account for the fact that four airlines in our dataset saw a change in ownership status during the observation period; these were Air Canada, British Airways, Japan Airlines (switching in the 1980s from being fully stateowned via mixed ownership to private ownership), and Philippine Airlines (switching from private to mixed ownership in 1976). As the former three airlines did not acquire Airbus wide-bodies in the observation period at all, the finding in Table 6 is not surprising.
- In 1969 and 1970, several European airlines founded maintenance alliances in order to pool the costly maintenance of newly acquired wide-body jets. Whereas the members of the ATLAS consortium (Air France, Lufthansa, Alitalia, Sabena and, since 1972, Iberia) relied heavily on the B747, the members of the KSSU consortium (KLM, SAS, Swissair and UTA), which already operated jet fleets dominated by Douglas aircraft, had a tendency for the DC-10. J. Burton, P. Hanlon, "Airline alliances: Cooperating to compete?", Journal of Air Transport Management, 1/4 (1994), 209-227, here 213.

The corresponding test results are actually tricky to interpret because the direction of causation is not clear, after all. Did airlines from home countries that were relatively more import-dependent on the Airbus Consortium member countries (or the US), develop a greater taste for aircraft from these countries, too? Or was the share of these countries in a home country's imports so high because airlines acquired expensive jets for whatever reason but taste? This seems to crucially depend on whether we look at a small or a big home country; the smaller the country, the larger is by tendency the trade effect from importing expensive aircraft. This question can only be solved in a more elaborate, multivariate model.

In all four subsets under evaluation, the mean net trade position is positive – that is, implies, on average, a trade surplus of a home country with the Airbus Consortium member countries and with the US.

41 T. Jopp, M. Spoerer, "On the political determinants of wide-body aircraft sales, 1974-89", Applied Economics Letters (2021), DOI: 10.1080/13504851.2021.1998315.

### **ABSTRACTS**

### **English**

In the 1970s, Airbus developed into a serious rival to U.S. aircraft manufacturers, especially Boeing. Early on, accusations arose that Airbus was receiving massive political support. We want to investigate this thesis empirically and first specify what is actually meant by a "political sale" (of widebody aircraft). We have collected the variables necessary for the subsequent analysis in a database that includes (1) all 2,215 wide-body aircraft delivered by Airbus, Boeing, Lockheed, and McDonnell Douglas between 1969 and 1989, (2) their first-hand customers, and (3) political characteristics of their countries of origin. In this paper, we present the database and results of a preliminary analysis. Based on simple univariate test procedures, we conclude that wide-body Airbus (or American) aircraft were indeed more likely to be sold to government (or private) customers. In addition, airlines were more likely to choose Airbus (or American wide-bodies) the stronger their foreign trade relations tended to be with the member states of the Airbus consortium (or the USA). Insofar, we find evidence for political sales not only for Airbus, but its American competitors as well.

#### **Français**

Dans les années 1970, Airbus devenait un concurrent sérieux des constructeurs américains d'avions, en particulier de Boeing. Très tôt, des accusations ont été lancées selon lesquelles Airbus bénéficiait d'un soutien politique massif. Nous voulons étudier cette thèse de manière empirique et préciser d'abord ce que l'on entend en effet par "vente politique" (de gros-porteurs). Nous avons rassemblé les variables nécessaires à l'analyse dans une base de données qui comprend (1) l'ensemble des 2 215 gros-porteurs livrés par Airbus, Boeing, Lockheed et McDonnell Douglas entre 1969 et 1989, (2) leurs clients de lancement et (3) les caractéristiques politiques de leurs pays d'origine. Dans cette contribution, nous présentons la base de données et les résultats d'une analyse préliminaire. Sur la base de simples procédures de test univariés, nous concluons que les gros-porteurs Airbus (ou américains) étaient effectivement plus susceptibles d'être vendus à des clients gouvernementaux (ou privés). En outre, plus les relations commerciales extérieures des pays étaient fortes avec les États membres du consortium Airbus (ou les États-Unis), plus leurs compagnies aériennes étaient susceptibles de choisir Airbus (ou un gros-porteur américain). Dans ce sens, nous trouvons des indications de ventes politiques non seulement pour Airbus, mais aussi pour ses concurrents américains.

### **INDEX**

#### Mots-clés

Airbus, industrie aéronautique, Boeing, aviation civile, avions commerciaux, ventes politiques, avions gros-porteurs

### **Keywords**

Airbus, airline industry, Boeing, civil aviation, commercial aircraft industry, political sales, wide-body aircraft

### **AUTHORS**

#### **Tobias A. Jopp**

Senior Assistant Professor, Chair of Economic and Social History, Department of History, University of Regensburg,

Tobias.Jopp@geschichte.uni-regensburg.de

### Mark Spoerer

Full Professor, Chair of Economic and Social History, Department of History, University of Regensburg
Mark.Spoerer@geschichte.uni-regensburg.de